# **TSS User Guides**

Internal Market Movement Information (IMMI) Data Guide



Published: March 2025





# Contents

| 1   | Introduction2  |
|-----|--|
| 2   | Procedure Codes available for use on the Internal Market Movement Information (IMMI) in<br>TSS         |
| 3   | Consignment Information fields in TSS4   |
| 3.1 | Parties5   |
| 3.2 | Transport Details  |
| 3.3 | Invoice and Goods10  |
| 3.4 | Additional Records tab – Header Previous Document  |
| 3.5 | Additional Records tab – Holder of Authorisation11   |
| 4   | Additional Records tab – Holder of Authorisation       11         Goods Records fields in TSS       12 |
| 4.1 | Goods Records14  |
| 4.2 | Goods Information  |
| 4.3 | Measurement and Value  |
| 4.4 | Additional Records tab – Document Reference22  |
| 4.5 | Additional Records tab – Additional Information27  |
| 4.6 | Additional Records tab – Detail Previous Document  |
| 4.7 | Additional Records tab – Additional Procedure Code   |
| 5   | I need to know more  |
| 6   | Changes to guidance and policy   |
|     |  |



If there are any words or acronyms in this document that are unfamiliar, please visit the <u>Jargon Buster</u> or use the search tool on the <u>Northern Ireland Customs & Trade Academy (NICTA) website</u> to find a definition<sup>1</sup>.

Throughout this document there will be words highlighted in a **bold**, **blue colour**. This indicates a TSS Portal field name that will support you in completing the actions required.

The new arrangements described in this guide are not yet in effect. Subject to the relevant procedures, the new arrangements as set out in the Windsor Framework are planned to take effect from 1 May 2025.

## 1 Introduction

This guide outlines the data requirements for using the Trader Support Service (TSS) to create the **Internal Market Movement Information (IMMI)** as a standalone movement or as a consignment for the Entry Summary Declaration for goods movements from Great Britain (GB) to Northern Ireland (NI) when it becomes available in 2025.

The Internal Market Movement Information (IMMI) is a simplified dataset that you can use to record goods you move by direct transport from GB to NI which are 'not at risk' of entering the European Union (EU). You will need to complete this to fulfil your legal obligations when moving goods from GB-NI.

This guide will not cover data requirements for movements where the Internal Market Movement Information (IMMI) is not being used. For support on declaration completion instructions for other TSS portal fields, follow the Data guide: TSS declaration data requirements on NICTA.

**Note:** If you are completing an Entry Summary Declaration as part of the Pre-movement Internal Market Movement Information (IMMI) and require guidance on those particular fields, you will need to refer to Section 3 of the <u>Data guide: TSS declaration data requirements</u> on NICTA before using this guide.

<sup>&</sup>lt;sup>1</sup> Terms used in this guide refer to the terminology used on the TSS Portal. Please note that these may not match the most recent terms used on GOV.UK, in HMRC's Customs Declaration Service or the Northern Ireland Online Tariff on <u>GOV.UK</u>.





# 2 Procedure Codes available for use on the Internal Market Movement Information (IMMI) in TSS

The information below gives an of overview of the movement types, descriptions of usage and Procedure Codes relevant only to the Internal Market Movement Information (IMMI), which is also known as H8 in CDS. Additional information on <u>completion instructions for the simplified processes</u> can be found on GOV.UK.

| Movement category                              | Movement type  | Description of usage in TSS  | Procedure<br>Codes in TSS                |
|--|--|--|--|
| Internal Market Movement<br>Information (IMMI) | IMD Pre-Lodged<br>Internal Market Movement<br>Information (IMMI)   | Pre-lodged movement relating to goods brought by a trusted trader<br>into NI from another part of the UK by direct transport that are not<br>'at risk' of entering the EU.   | 0700, 4000                               |
| Internal Market Movement<br>Information (IMMI) | IMA<br>Arrived Internal Market<br>Movement Information<br>(IMMI)   | Arrived movement relating to goods brought by a trusted trader<br>into NI from another part of the UK by direct transport that are not<br>'at risk' of entering the EU. Includes goods previously entered into<br>customs special procedure on arrival in NI now being diverted to<br>free circulation or an excise warehouse.                               | 0700, 0751,<br>0771, 4000,<br>4051, 4071 |
| Internal Market Movement<br>Information (IMMI) | IMY, IMZ<br>Conversion of a<br>Supplementary Declaration<br>generated on the TSS<br>Simplified Procedure into<br>the Internal Market<br>Movement Information<br>(IMMI) | Arrived movement relating to goods brought by a trusted trader<br>into NI from another part of the UK by direct transport that are not<br>'at risk' of entering the EU that have been moved using the TSS<br>Simplified Procedure, where the auto-generated Supplementary<br>Declaration is converted to the Internal Market Movement<br>Information (IMMI). | 0700, 4000                               |
| Internal Market Movement<br>Information (IMMI) | IMZ  | Arrived movement relating to goods brought by a trusted trader<br>into NI from another part of the UK by direct transport that are not<br>'at risk' of entering the EU. Includes goods previously entered into<br>customs special procedure on arrival in NI now being diverted to   | 4000, 4051,<br>4071                      |





| М | ovement category | Movement type   | Description of usage in TSS  | Procedure<br>Codes in TSS |
|---|------------------|---|--|---------------------------|
|   |                  | Post Movement Internal<br>Market Movement<br>Information (IMMI) | free circulation. For traders using their own Entry in Declarant's Records (EIDR) authorisation. |                           |
| 3 | Consignment Inf  | ormation fields in TSS  |  |                           |

#### **Consignment Information fields in TSS** 3

| Consignment Information<br>field in TSS Portal<br>[API Field Name] | Field location                                 | Consignment<br>Information | Description   |
|--|--|----------------------------|---|
| Movement Type  | Internal Market Movement<br>Information (IMMI) | Mandatory                  | <ul> <li>This field is only for a Standalone Internal Market<br/>Movement Information (IMMI) that determines whether<br/>the goods have already arrived in NI or have not arrived in<br/>NI.</li> <li>'Pre-lodged (IMD)' means the goods have not arrived in<br/>NI. This indicates that the Internal Market Movement<br/>Information (IMMI) will be completed prior to<br/>movement and will be arrived by GVMS</li> <li>'Arrived (IMA)' means the goods have arrived in NI.<br/>Goods moving by air must be completed as arrived and<br/>certain procedure codes require the use of this<br/>movement type</li> <li>For further guidance on types of movement please see<br/>GOV.UK.</li> </ul> |
| Representative Type  | Internal Market Movement<br>Information (IMMI) |                            | Indicates the relationship between the representative and the importer, not the sub-agent and any other party.  |





| Consignment Information<br>field in TSS Portal<br>[API Field Name] | Field location | Consignment<br>Information | Description  |  |
|--|----------------|----------------------------|--|--|
|  |                |                            | If you select 'Indirect Representation', special procedures<br>will no longer be available to you. To use special procedures,<br>you will need to use Direct Representation. For further<br>details on the different <u>representation types</u> see GOV.UK. |  |
|  |                |                            | Also known as Representative Status Code   |  |
| 3.1 Parties  |                |                            |  |  |

### 3.1 Parties

| Consignment Information<br>field in TSS Portal<br>[API Field Name] | Field location                                 | Consignment<br>Information | Description  |
|--|--|----------------------------|--|
| <b>Importer EORI</b><br>[Consignment importer_eori]                | Internal Market Movement<br>Information (IMMI) | Mandatory                  | This will be auto-populated with the Importer EORI entered<br>on the Entry Summary Declaration consignment<br>When a <b>GB EORI</b> is entered into the Importer EORI field you<br>will be required to complete the Importer Name and<br>Address fields later in the consignment form. If the<br>importer, on their <b>Company Profile</b> , has allowed their name<br>and address details to be shared, this information will be<br>auto-populated. Additionally, this also applies if using the<br>Type of Movement 'Maritime' on an Entry Summary<br>Declaration. |
| <b>Exporter EORI</b><br>[Consignment exporter_eori]                | Internal Market Movement<br>Information (IMMI) | Mandatory                  | XI or EU EORI number of the exporter.<br>If the EORI is unknown, add the name and address details by<br>clicking the tick box ' <b>Exporter Address Required/EORI</b><br><b>Unknown'.</b>  |





| Consignment Information<br>field in TSS Portal<br>[API Field Name] | Field location | Consignment<br>Information | Description  |
|--|----------------|----------------------------|--|
|  |                |                            | If more than two parties are involved in exporting goods to<br>NI, the party consigning the goods (as stipulated in the<br>transport contract by the party ordering the transport)<br>should be entered as the Exporter. |

 $\mathbf{\Lambda}$ 

# 3.2 Transport Details

| Consignment Information<br>field in TSS Portal<br>[API Field Name] | Field location                                 | Consignment<br>Information | Description   |
|--|--|----------------------------|---|
| Transport Document Number<br>[Consignment                          | ignment  |                            | The reference number of the applicable transport<br>document.<br>For Roll on Roll off ( <b>RoRo)</b> , this is the reference number of  |
| transport_document_<br>number]                                     | Internal Market Movement<br>Information (IMMI) | Mandatory                  | the CMR document (also known as a Road Consignment<br>Note) filled out by the sender, the carrier or their agent(s). If<br>unavailable, you can also provide the delivery note<br>reference number. |
| Transport Desument Tures   | Internal Market Movement<br>Information (IMMI) | Mandatory                  | This would typically be set automatically to 'CMR/Delivery Note'.   |
| Transport Document Type  |  |                            | For a Standalone Internal Market Movement Information (IMMI), this can be set to 'Airway Bill'.   |
| Mode of Transport<br>[Declaration header<br>movement_type]         | Internal Market Movement<br>Information (IMMI) | Mandatory                  | This is the active means of transport that moves the goods to the point of clearance.   |





|  |  |                                  | <ul> <li>When creating a Standalone Internal Market Movement<br/>Information (IMMI) you can select from the following:</li> <li>'RoRo' (Roll on Roll off)</li> <li>'Air'</li> <li>'Road'</li> <li>'Fixed Transport Installations'</li> <li>'Maritime'</li> </ul>   |
|--|--|----------------------------------|--|
| Inventory Consignment<br>Reference (ICR) | Internal Market Movement<br>Information (IMMI) | Optional                         | <ul> <li>This field will only be visible if the Mode of Transport is 'Air'.</li> <li>The Inventory Consignment Reference (ICR) number, also known as Unique Consignment Reference (UCR) number, is generated by the inventory-linked location.</li> <li>The inventory record must be nominated by the shed operator or ground handler to the correct TSS badge code 'YOB'.</li> <li>Scenario dependant: This field is only available on a Standalone Internal Market Movement Information (IMMI) record.</li> <li>For more information see the Inventory-Linked Ports guide on NICTA.</li> </ul> |
| Maritime Inventory                       | Internal Market Movement<br>Information (IMMI) | Mandatory (for<br>Maritime only) | This field will become active when ' <b>Maritime</b> ' is selected as<br>the <b>Mode of Transport</b> and is mandatory for completion.<br>This field will contain a drop-down list of the inventory<br>records you have claimed through the TSS Portal. You will<br>need to claim the inventory using the <b>Inventory Claim Form</b><br>before attempting to link it to an Internal Market Movement<br>Information (IMMI) record. Select the relevant inventory   |





|   |  |          | <ul> <li>record from the list to link the inventory to the Internal Market Movement Information (IMMI).</li> <li>Please see the <u>Inventory-Linked Ports</u> guide on NICTA for more guidance.</li> <li>Scenario dependant: This field is only available on a Standalone Internal Market Movement Information (IMMI) record.</li> </ul>   |
|---|--|----------|--|
| <b>Trader Reference</b><br>[Consignment<br>trader_reference]                | Internal Market Movement<br>Information (IMMI) | Optional | A reference for your goods movement<br><b>Note</b> : This field can be auto-populated when using the<br><u>Trader Goods Profile (TGP)</u> .  |
| Warehouse Identifier<br>[Consignment<br>customs_warehouse_<br>identifier]   | Internal Market Movement<br>Information (IMMI) | Optional | This field is used to enter the premises ID for goods being<br>entered to or removed from a private customs warehouse<br>or an excise warehouse. The requested procedure in the<br><b>Procedure Code</b> field will correspond with the type of<br>warehousing or removal.   |
| Declaration Unique<br>Consignment Reference<br>(DUCR)<br>[Consignment ducr] | Internal Market Movement<br>Information (IMMI) | Optional | <ul> <li>In most cases, and where this field is left blank, TSS will auto-generate this reference on the importer's behalf, so no population would be required.</li> <li>For cases where the importer is using electronic licensing the Declaration Unique Consignment Reference (DUCR) entered should match that entered on the licence to ensure acceptance in CDS.</li> </ul> |
|   |  |          | If an electronic licence has been issued using a GB EORI, the<br>DUCR must include the GB EORI regardless of whether an XI<br>EORI is held. It also needs to be provided in the <b>Previous</b><br><b>Documents</b> field.   |





|  |                           |           | In these cases, the trader should first enter their own DUCR<br>into licence application and then enter the same reference<br>field in the TSS Portal.<br>Once you have entered the DUCR into TSS and saved, the<br>system will then auto-populate an entry into the Header<br>Previous Document tab.<br>Further information on <u>Licence Types</u> can be found on<br>GOV.UK. |
|--|---------------------------|-----------|---|
| Consignor EORI<br>Consignee EORI<br>[Consignment<br>consignor_eori,<br>consignee_eori] | Entry Summary Declaration | Mandatory | Enter EORI details here for Consignor and Consignee. If an EORI cannot be entered, use the tick box 'Consignor Address Required/ EORI Unknown' and 'Consignee Address Required/ EORI Unknown' to enter the mandatory name and address details.  |

Ś,



#### 3.3 Invoice and Goods

| Consignment Information<br>field in TSS Portal<br>[API Field Name] | Field location                                 | Consignment<br>Information   | Description   |
|--|--|------------------------------|---|
| Location of Goods  | Internal Market Movement<br>Information (IMMI) | Mandatory                    | This field is a drop-down menu to select where goods are<br>clearing at one of the ports or airports on the list available<br>within the TSS Portal.<br>If the location of goods code is not on the drop-down list,<br>you may need to use the Location of Goods box to free type<br>the location code as per the procedure completion notes<br>where the procedure requires this.<br>Refer to GOV.UK guidance for relevant <u>Goods Location</u><br><u>Codes</u> . |
| Location of Goods (if not in<br>list above)                        | Internal Market Movement<br>Information (IMMI) | Optional: See<br>description | This field can be populated only if a selection cannot be<br>made with Location of Goods field.<br>Note: Applicable only to an Arrived Standalone Internal<br>Market Movement Information (IMMI).   |

# 3.4 Additional Records tab – Header Previous Document

| Consignment Information<br>field in TSS Portal<br>[API Field Name]    | Field location                                 | Consignment<br>Information | Description   |
|---|--|----------------------------|---|
| Header Previous Document<br>[Consignment<br>header_previous_document] | Internal Market Movement<br>Information (IMMI) | Mandatory                  | TSS will automatically populate the following previous<br>documents on your behalf on the Internal Market<br>Movement Information (IMMI) record, which are the only<br>mandatory previous documents to input for most |

www.tradersupportservice.co.uk

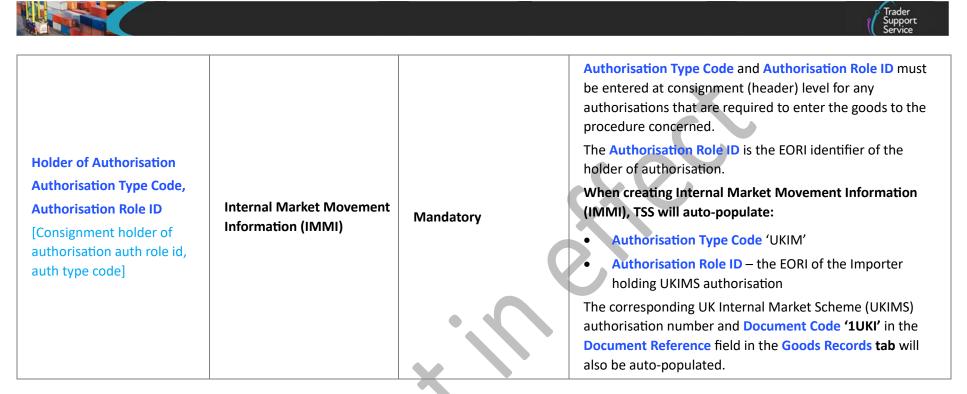




| <ul> <li>movements using the Release to free circulation (PC 4000) procedure.</li> <li>For an Entry Summary Declaration, Document Codes will be auto-populated referencing the Entry Summary Declaration DUCR and MRN.</li> <li>For Supplementary Declarations that have been converted to the Internal Market Movement Information (IMMI): 'SDE' is generated for TSS controlled goods or 'CLE' is added for TSS non-controlled goods.</li> <li>Where an electronic licence is associated with a DUCR (for example DEFRA licences – Common Health Entry Documents (CHEDs)), the DUCR must be entered at consignment (header) level.</li> <li>Note: The DUCR entered should match the one entered on the electronic licence.</li> <li>Further information on Licence Types, and which licence types require a DUCR, can be found on GOV.UK.</li> </ul> |
|--|
| Further information on <u>Licence Types</u> , and which licence  |
| Any other entries are optional and should only be input if relevant to the goods being moved. See the previous<br>Document Code list on GOV.UK.  |
| For further details on <u>Previous Documents</u> see GOV.UK.   |

# 3.5 Additional Records tab – Holder of Authorisation

| Consignment Information<br>field in TSS Portal<br>[API Field Name] | Field location | Consignment<br>Information | Description |
|--|----------------|----------------------------|-------------|
|  |                |                            |             |



# 4 Goods Records fields in TSS

| Goods Records field in TSS<br>Portal<br>[API Field Name]                | Field location      | Consignment<br>Information                                  | Description   |
|---|---------------------|---|---|
| Look up Goods Information<br>from my Trader Goods<br>Profile (tick box) | TSS Portal function | <b>Optional:</b> Access to<br>Trader Goods Profile<br>(TGP) | <ul> <li>Trader Goods Profile (TGP) is an online service from HMRC to store information about goods commonly moved from GB to NI. It holds records about goods movements to NI, where each goods item contains the following:</li> <li>Goods Description</li> <li>Commodity Code</li> </ul> |





| Goods Records field in TSS<br>Portal<br>[API Field Name] | Field location | Consignment<br>Information | Description  |
|--|----------------|----------------------------|--|
|  |                |                            | <ul> <li>Product Reference (this reference needs to be unique, as in, the same product reference can't be used on two goods entries on the Trader Goods Profile (TGP))</li> <li>Country of Origin</li> <li>NIRMS and NIPHL details</li> <li>Supplementary Units</li> <li>If you have set up your Trader Goods Profile (TGP) for the use in TSS, the information held can be used to populate the Goods item, reducing the number of fields you will need to complete manually.</li> <li>Any haulier or agent/intermediary that has been granted access will also be able to use it when completing an Internal Market Movement Information (IMMI) record on your behalf.</li> <li>To activate and access a Trader Goods Profile (TGP) account with HMRC you will need to be UKIMS authorised and sign in to your business's Government Gateway account on GOV.UK.</li> <li>The Trader Goods Profile (TGP) Guide on NICTA provides details on how to use in TSS.</li> </ul> |



#### **Goods Records** 4.1

| Goods Records field in TSS<br>Portal<br>[API Field Name]      | Field location                                 | Consignment<br>Information | Description   |
|---|--|----------------------------|---|
| <b>Goods Description</b><br>[Goods Item<br>goods_description] | Internal Market Movement<br>Information (IMMI) | Mandatory                  | <ul> <li>Enter a description of the goods that is specific enough to allow the unambiguous identification, classification and examination of goods.</li> <li>See the <u>Goods Description guide</u> on NICTA for acceptable and unacceptable terms for the description of goods.</li> <li><b>Note</b>: You can also use this field to auto-populate data into the Internal Market Movement Information (IMMI) record from matching records from your Trader Goods Profile (TGP).</li> </ul> |

#### **Goods Information** 4.2

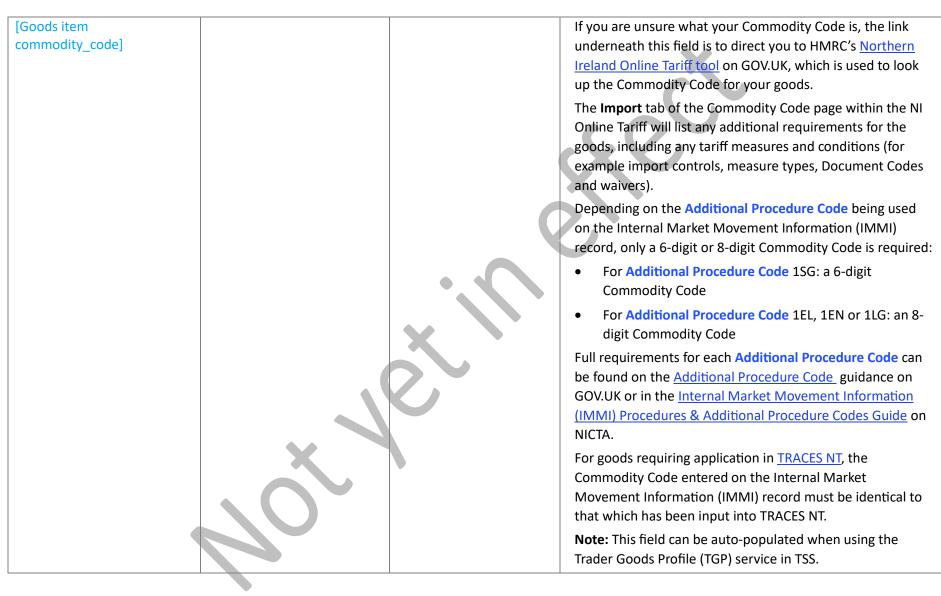
| Goods Records field in TSS<br>Portal<br>[API Field Name] | Field location                                 | Consignment<br>Information | Description   |
|--|--|----------------------------|---|
| Commodity Code Filter                                    | TSS Portal function                            | Optional                   | An optional field and can be used to filter commodity code<br>by length. Making a selection in this field will then filter the<br>commodity codes shown in the <b>Commodity Code</b> field. This<br>filters all listed commodity codes to either 6, 8, 6 and 8 or<br>10 digits. |
| Commodity Code   | Internal Market Movement<br>Information (IMMI) | Mandatory                  | Commodity Codes are used to classify goods for movement and must be entered in all instances.   |

www.tradersupportservice.co.uk

**Internal Market Movement Information Data Guide** 











| <b>Country of Origin</b><br>[Goods item country of<br>origin] | Internal Market Movement<br>Information (IMMI) | Mandatory | The <b>Country of Origin</b> classifies where the goods were<br>produced, were wholly obtained, or underwent their last<br>substantial change (where the product has had a complete<br>tariff heading change (CTH) or a change other than painting,<br>sharpening or affixing a logo, for example). It is the<br>economic nationality of the goods and should not be<br>confused with the country where the goods have been<br>shipped from as this may be different. For instructions on<br>establishing the Country of Origin for goods, see <u>Rules of</u><br><u>Origin</u> and <u>Country Codes</u> on GOV.UK.<br><b>Note</b> : This field can be auto-populated when using the<br>Trader Goods Profile (TGP).   |
|---|--|-----------|---|
| Procedure Code<br>[Goods item<br>procedure code]              | Internal Market Movement<br>Information (IMMI) | Mandatory | <ul> <li>This describes the procedure that the goods are being entered into or released from. Procedure Codes are four digits, which are split into two components:</li> <li>The first two digits indicate the requested procedure: the customs procedure to which the goods are being entered into in NI for a GB-NI movement, for example '40'</li> <li>The third and fourth digits indicate the previous procedure: the customs procedure the goods are being removed from in GB for a GB-NI movement. For example, '00' implies no direct previous procedure – goods in free circulation in GB before entry</li> <li>The Procedure Codes section of this guide gives an overview of the Procedure Codes eligible to be used on an Internal Market Movement Information (IMMI) record.</li> <li>For further guidance on Procedure Codes available on the Internal Market Movement Information (IMMI) in TSS see</li> </ul> |





|  |  |           | the Internal Market Movement Information (IMMI)<br>Procedures & Additional Procedure Codes Guide on NICTA.<br>Additional Procedure Code (three-digit) and must be  |
|--|--|-----------|--|
| Additional Procedure Code<br>[Goods item<br>additional_procedure_<br>code] | Internal Market Movement<br>Information (IMMI) | Mandatory | <ul> <li>entered in all instances.</li> <li>One of the four primary Additional Procedure Codes must<br/>be used in each goods item on the Internal Market<br/>Movement Information (IMMI) record.</li> <li>The four primary Additional Procedure Codes are defined<br/>from the category of the goods and mandate the data<br/>required for the successful completion of an Internal Market<br/>Movement Information (IMMI) record.</li> <li><b>1SG</b> – Standard Goods not subject to Documentary<br/>Controls (Non-Excise Goods)</li> <li><b>1LG</b> – Category 2 Non-Excise Goods Subject to<br/>Documentary Controls, including Licences</li> <li><b>1EN</b> – Category 2 Excise Goods not subject to Documentary<br/>Controls, including Licences</li> <li><b>1EL</b> – Category 2 Excise Goods subject to Documentary<br/>Controls, including Licensing</li> <li>More guidance on Additional Procedure Codes can be<br/>found on GOV.UK.</li> <li>You may be required to add more than one Additional<br/>Procedure Code to satisfy the requirements that apply to<br/>your goods your movement.</li> </ul> |





|   |                           |           | If more Additional Procedure Codes are required to<br>supplement the above primary ones those need to be<br>entered in the <b>Related records Additional Procedure</b> tab.<br>The Internal Market Movement Information (IMMI)  |
|---|---------------------------|-----------|---|
|   |                           |           | Procedures & Additional Procedure Codes Guide on NICTA contains guidance on Additional Procedure Codes available  |
|   |                           |           | on an Internal Market Movement Information (IMMI) record in TSS.  |
|   |                           |           | Further details on <u>Additional Procedure Codes</u> , usage and requirements can be found on GOV.UK.   |
|   |                           |           | Note: Additional Procedure Codes '000', '1CD' and '1CG'<br>that are commonly used on other NI movements cannot be<br>used on an Internal Market Movement Information (IMMI)   |
|   |                           |           | record.   |
| UN Dangerous Goods Code                     |                           | X         | This is an optional field that only needs to be entered in exceptional circumstances where goods have a <u>United</u><br>Nations Dangerous Goods identifier (UNDG) – a unique   |
| [Goods item un_dangerous_<br>goods_code     | Entry Summary Declaration | Optional  | serial number assigned by the UN to dangerous substances<br>and articles (for example chemicals or weapons). If you<br>think this could apply to your goods, please see further<br>information from the <u>Health &amp; Safety Executive (HSE)</u> .                                |
| Package Marks<br>[Goods item package_marks] | Entry Summary Declaration | Mandatory | The Package Marks entered should be the marks on the packages themselves. This should include a description and any information that will allow customs to identify this package within the load. If goods are in a container, the container number can replace the shipping marks. |
|   | *                         |           | For unpackaged goods, enter 'Unpackaged'  |





|  |  |           | <ul> <li>For bulk goods, enter 'Loose Bulk' or 'Break Bulk'</li> <li>For Merchandise in Baggage (MiB) enter 'No marks'</li> </ul>   |
|--|--|-----------|---|
| <b>Type of Packages</b><br>[Goods item type_<br>of_packages]               | Entry Summary Declaration                      | Mandatory | There is a drop-down list for the <b>Type of Packages</b> . You must<br>complete the <b>Type of Packages</b> , corresponding with the<br><b>Number of Packages</b> and <b>Package Marks</b> at the item level.<br>For MiB, it may be that none of these apply. In this case,<br>please select 'Cases'.  |
| Equipment Number (if<br>Containerised)<br>[Goods item<br>equipment_number] | Entry Summary Declaration                      | Optional  | This field is for the container number if the goods are being<br>shipped in a container. If the goods are not shipped in a<br>container, this field remains blank.  |
| <b>Invoice Number</b><br>[Goods item invoice number]                       | Internal Market Movement<br>Information (IMMI) | Optional  | This is an optional field for entering the Invoice Number<br>associated with the consignment. This will help you keep<br>track of your movements.<br>Where multiple invoices apply to the goods item they can<br>be entered as a range rather than listing each individual<br>invoice reference number. |

# 4.3 Measurement and Value

| Goods Records field in TSS<br>Portal<br>[API Field Name] | Field location                                 | Consignment<br>Information | Description  |
|--|--|----------------------------|--|
| Item Gross Mass (KG)<br>[Goods item gross_mass_kg]       | Internal Market Movement<br>Information (IMMI) | Mandatory                  | Enter the gross mass in kilograms (kg) for the specific goods item. This should include all packaging (but not the carrier's equipment). |

X

www.tradersupportservice.co.uk





|  |  |  | <ul> <li>When the weight of the pallets is included in the transport documents, it will also be included in the calculation of the gross mass, except when the pallet forms a separate item on the movement.</li> <li>Note: The import licence, when applicable, is based on the gross weight of the goods.</li> </ul>  |
|--|--|--|---|
| <b>Net Mass (KG)</b><br>[Goods item net_mass_kg]                                     | Internal Market Movement<br>Information (IMMI) | Mandatory only for<br>certain Additional<br>Procedure Codes (see<br>Description) | The Net Mass (KG) is the weight of the goods (in kg),<br>without any packaging.<br>Packaging means materials and components used in any<br>packaging operation to wrap, contain or protect the goods<br>during transport.<br>Note: Net Mass (KG) is only required when Additional<br>Procedure Code 1EL or 1LG is entered. In all other instances<br>it may be left blank.<br>Net mass value can't be greater than the gross mass value,<br>therefore providing a number higher than entered in Item<br>Gross Mass (KG) will trigger an error and not allow you to<br>save the Goods item unless both fields are populated<br>correctly.<br>For goods that have documents in <u>TRACES NT</u> , the Net Mass<br>(KG) should match with what has been input into TRACES<br>NT. |
| Item Currency  | Internal Market Movement<br>Information (IMMI) | Mandatory  | Select the currency used to invoice the goods from the drop-down menu.  |
| Item Price / Amount<br>[Goods item<br>item_invoice_amount,<br>item_invoice_currency] | Internal Market Movement<br>Information (IMMI) | Mandatory  | Value of the goods being moved. Normally recorded on a commercial document.<br>The Item Price / Amount should be completed with the invoice price for each goods item.  |





|  |  |  | <ul> <li>Where there is no invoice for the goods, enter an appropriate value for the goods, such as:</li> <li>Intrinsic commercial value of the goods</li> <li>Insurance value of the goods</li> <li>Value used for the comparable goods from previous shipments</li> <li>Where the goods are invoiced in multiple currencies, the Item Price / Amount of all goods items must be converted and entered in Pound Sterling (GBP). See GOV.UK for further details on converting foreign currency amounts.</li> </ul> |
|--|--|--|--|
| Number of Packages<br>[Goods item<br>number_of_packages]                           | Internal Market Movement<br>Information (IMMI) | Mandatory  | This is the number of individual items packaged in such a<br>way that they cannot be divided without first undoing the<br>packing, or the number of pieces, if unpackaged.<br>You must complete the Number of Packages corresponding<br>to the Type of Packages entered for the Goods item.  |
| <b>Number of Individual Pieces</b><br>[Goods item number of_<br>individual pieces] | Entry Summary Declaration                      | Optional   | If goods are in bulk, enter the number of individual external<br>packing units, for example, 2 containers of loose sand<br>should be entered as 2.<br>If goods are not in bulk, enter the <b>Number of Packages</b> . This<br>is the number of individual items that are packaged in such<br>a way that they cannot be divided without undoing the<br>packing. For example, for palletised goods that are<br>covered/wrapped, provide the number of pallets.   |
| Supplementary Units<br>[Goods item<br>supplementary_units]                         | Internal Market Movement<br>Information (IMMI) | Mandatory only for<br>certain Additional<br>Procedure Codes (see<br>Description) | Certain Commodity Codes, need the measure not only by<br>mass but also by a secondary measure.<br>If applicable, this will be listed in HMRC's <u>Northern Ireland</u><br><u>Online Tariff tool</u> on GOV.UK under the 'Value' column of<br>'Import measures and restrictions' for the Commodity Code.  |





| Where required, traders should enter the Supplementary  |
|---|
| Units as a number   |
| For live animals Commodity Codes, this field must match the value within TRACES NT.   |
| <b>Note</b> : This Data Element is only mandatory when Additional Procedure Codes <b>1EL</b> or <b>1LG</b> are entered in Additional Procedure Code. In all other instances it may be left blank. |
| Note: Supplementary Units are required when Additional<br>Procedure Code 1EL or 1LG is entered. In all other instances<br>it may be left blank.   |
| The <b>Trader Goods Profile</b> ( <b>TGP</b> ) can be used to auto-<br>populate this field, however, can be left blank if moving<br>various quantities across multiple movements.                 |
|   |

# 4.4 Additional Records tab – Document Reference

| Goods Records field in TSS<br>Portal<br>[API Field Name]                          | Field location | Consignment<br>Information   | Description   |
|---|----------------|--|---|
|   | X              |  | The <b>Document Code</b> specifies the type of document being entered such as <b>certificates</b> , authorisations and additional <b>references</b> . |
| Document Reference<br>Document CodeInternal Market Movement<br>Information (IMMI) | Mandatory      | TSS auto-populates the road consignment note, <b>N730</b> , and your UKIMS authorisation reference, <b>1UKI</b> , taken from your company profile. |   |
|   |                |  | To check whether a <b>Commodity Code</b> requires a document<br>to be entered go to the <u>Northern Ireland Online Tariff tool</u><br>on GOV.UK.      |





|                    |  |           | <ul> <li>For further guidance on Document Codes, please refer to the <u>Document Code Guide</u> on NICTA.</li> <li>Appendix 5A on GOV.UK contains a list and description of the <u>Documents and other Reference Codes</u> to use.</li> <li>You can also find a list of government department <u>Licence</u> <u>Types</u> and their associated codes on GOV.UK.</li> <li>Note: This tab can be auto-populated when using the <u>Trader Goods Profile</u>.</li> </ul>   |
|--------------------|--|-----------|--|
| Document Reference | Internal Market Movement<br>Information (IMMI) | Mandatory | <ul> <li>Depending on the Document code entered, you may need to also add the reference of the document, certificate or authorisation. These should be entered in the Document Reference tab.</li> <li>Note: The Importer's UKIMS authorisation will be automatically added</li> <li>Appendix 5A on GOV.UK contains a list and description of Documents and other Reference Codes to use.</li> <li>You can also find a list of government department Licence Types and their associated codes on GOV.UK.</li> <li>If any of these documents or certificates have been entered into other Government systems (for example TRACES NT), please ensure the Documents are always required to be entered to indicate certificates or exemptions for import controls.</li> <li>To check whether a Commodity Code requires a document to be entered go to the Northern Ireland Online Tariff tool on GOV.UK. Here you can identify any conditions that apply in the import measures and restrictions section of the</li> </ul> |





|                            |  |  | import tab for the relevant page of the goods you are moving.  |
|----------------------------|--|--|--|
|                            |  |  | The <b>Document Status</b> is a two-letter code that needs to be entered with the <b>Document Code</b> .   |
| Document Status            | Internal Market Movement<br>Information (IMMI) | Mandatory for certain<br>document codes (See<br>description)         | <ul> <li>For certain document types, the document status is a mandatory field. When a document code has been selected from the drop-down menu, a red asterisk will appear next to the Document Status, and this shows that a status must be entered.</li> <li>Based on the Document Code you have entered, you will be presented with a drop-down list of the associated Document Status codes, with a plain-English description of the code.</li> <li>A full list of the Document Status codes and their descriptions can be found on GOV.UK.</li> <li>Documentational evidence, such as commercial documents and licences, must be held in records to demonstrate eligibility for the waiver or exemption which must be produced on demand.</li> </ul> |
| Document Part<br>Reference | Internal Market Movement<br>Information (IMMI) | Mandatory dependent<br>on licenses/certificates<br>(See description) | Some documents require goods item (part) number. For<br>example, some licences cover many products with each<br>defined as a line on the license.<br>The <b>Document Part Reference</b> is used to identify the line<br>number in the case of many products associated with a<br>specific licence.   |
|                            |  |  | You should complete this field if the licence/certificate you are referencing has more than one item.  |



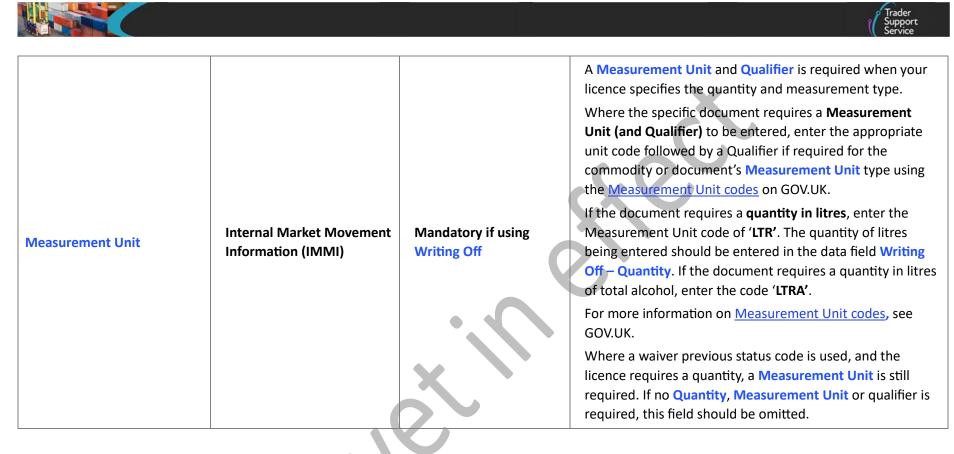


|                 |  |  | If left blank, this defaults to ' <b>1</b> ' and the system will attribute<br>the declaration to the item on the first (or only) line of the<br>licence.  |
|-----------------|--|--|---|
| Document Reason | Internal Market Movement<br>Information (IMMI) | Mandatory  | Enter a free-text description of the reason where required<br>by the <b>Document Status</b> code.<br>Where a <b>Document Reason</b> is required TSS will advise<br>suggested text when the <b>Document code</b> is selected.<br>Appendix 5A on GOV.UK contains a list and description of<br>the <u>Documents and other Reference Codes</u> to use.  |
| Writing Off     | Internal Market Movement<br>Information (IMMI) | Mandatory only for<br>certain Additional<br>Procedure Codes (see<br>Description) | Scenario Dependant: Only visible with certain Additional<br>Procedure Codes (for example, 1LG – licensable goods).<br>The details for Writing Off are to be entered when a licence<br>defines a quantity, alongside any Document Code details<br>inputted (outlined above). Note that writing off details will<br>be required for licences even when a waiver status code is<br>used.<br>These details will provide further information on the<br>documents provided. They are required for goods being<br>released into free circulation, where the document being<br>entered refers to a specific quantity, for example, a licence<br>allows 1,000 litres to be imported, and the declaration is for<br>200 litres. |





|                   |  |                                   | It is used to 'write off' any goods and/or monetary amounts<br>on licenses.  |
|-------------------|--|-----------------------------------|--|
| Currency          | Internal Market Movement<br>Information (IMMI) | Mandatory if using<br>Writing Off | If the specific amount to be associated with the<br>Document/Writing Off details is a monetary amount, the<br>Measurement Unit must be a currency, for example, GBP.<br>You may enter the currency type in this field if not already<br>provided in the Measurement Unit field.  |
| Date of Validity  | Internal Market Movement<br>Information (IMMI) | Mandatory if using<br>Writing Off | This is the date of validity of any licences/certificates (if required). This field must be in the format yyyymmdd.<br>For licences and non-preference certificates, the date to be entered is the expiry date of the licence or certificate. This field is mandatory for all government department <u>Licence Types</u> listed on GOV.UK. |
| Amount            | Internal Market Movement<br>Information (IMMI) | Mandatory if using<br>Writing Off | Where a currency has been entered in Writing Off –<br>Currency field, enter the monetary amount associated with<br>the document/writing off details in this field.   |
| Issuing Authority | Internal Market Movement<br>Information (IMMI) | Mandatory if using<br>Writing Off | In the <b>Issuing Authority</b> section, enter a free-text<br>description of the Issuing Authority, which is the governing<br>body that issued the relevant document, certificate, or<br>authorisation produced.   |
| Quantity          | Internal Market Movement<br>Information (IMMI) | Mandatory if using<br>Writing Off | Your license defines the <b>Quantity</b> associated to the <b>Document Code</b> being used. For example, a <b>Measurement Unit</b> could be litres, and the quantity could be <b>number</b> of litres.   |



### 4.5 Additional Records tab – Additional Information

| Consignment Information<br>field in TSS Portal<br>[API Field Name]                                | Field location                                 | Consignment<br>Information | Description   |
|---|--|----------------------------|---|
| Additional Information<br>Additional Information<br>Code<br>Additional Information<br>Description | Internal Market Movement<br>Information (IMMI) | Mandatory                  | Certain movements (specified by the Commodity Code or Procedure Code) require Additional Information Codes to be entered. |

www.tradersupportservice.co.uk





| [Goods item additional  | Certain Codes will be auto-populated by TSS based on the   |
|-------------------------|--|
|                         |  |
| information,            | Goods Domestic Status of NIDOM for an Internal Market      |
| additional_info_code,   | Movement Information (IMMI) movement.                      |
| additional_info_        | There is a full list and descriptions of scenarios where   |
| description]            | Additional Information Codes apply on GOV.UK.              |
| [Goods item             |  |
| additional information] | Note: This tab can be auto-populated when using the Trader |
|                         | Goods Profile.   |
|                         |  |

## 4.6 Additional Records tab – Detail Previous Document

| Consignment Information<br>field in TSS Portal<br>[API Field Name]  | Field location                                 | Consignment<br>Information | Description  |
|---|--|----------------------------|--|
| Detail Previous Document,<br>Document Class,<br>Document Type,<br>Document Reference<br>[Goods item detail_previous_<br>document, previous_<br>document_ref, previous_<br>document_type, previous_<br>document_class]<br>[Goods item detail_previous_<br>document previous_<br>document_ref, previous_<br>document_ref, previous_<br>document_type,<br>previous_document_class] | Internal Market Movement<br>Information (IMMI) | Optional                   | The <b>Detail Previous Document</b> follows the same format as<br>the <u>Header Previous Document</u> but should only be used<br>where a document is to be entered for a single item.<br>Use the consignment (header) level entry when document<br>applies across consignment.<br>Other types of <u>Previous Documents</u> may be required and<br>can be checked in GOV.UK guidance. |



## 4.7 Additional Records tab – Additional Procedure Code

| Consignment Information<br>field in TSS Portal<br>[API Field Name] | Field location                                 | Consignment<br>Information       | Description   |
|--|--|----------------------------------|---|
| Additional Procedure   | Internal Market Movement<br>Information (IMMI) | Optional (Scenario<br>Dependant) | To add more than one Additional Procedure Code, use this tab.<br>Further information on Additional Procedure Codes follow the Internal Market Movement Information (IMMI)<br>Procedures & Additional Procedure Codes Guide on NICTA.<br>More guidance on Additional Procedure Codes can be found on GOV.UK. |



## 5 I need to know more

There are additional guides available on <u>NICTA</u> to support you further with Internal Market Movement Journeys:

- <u>Simplified processes for Internal Market Movements Introduction Guide</u>
- How to use the TSS Portal
- Internal Market Movements Checklist for Traders
- Internal Market Movements Checklist for Hauliers

You can also consult the TSS Contact Centre for support on 0800 060 8888.

# 6 Changes to guidance and policy

Last updated March 2025.

- March 2025:Windsor Framework Portal interface changes including URL updates.<br/>Windsor Framework Portal Interface changes updates for Maritime<br/>movements
- **February 2025:** Renamed 'Trader Reference' field to 'Product Reference'

January 2025: Published